"Dissemination of Education for Knowledge, Science and Culture" - Shikshanmaharshi Dr. Bapuji Salunkhe Shri Swami Vivekanand Shikshan Sanstha's **Vivekanand College, Kolhapur (Autonomous)**

Department of English

Notice

Date:03.01.2022

All the students of B. A. Part I English (Optional), B.A. Part II English (Optional) and B.A. Part III English (Special) are hereby informed that as a part of Social Outreach Programme, you are expected to go to Vitbhatti School and Sakhar shala run by Avani (NGO), Kolhapur and conduct a teaching session for 10 days consequently between 10-01-1022 to 20-01-2022. You have to submit the teaching plans and photographs of actual lectures conducted.

A meeting of these students is scheduled in Classroom no. 25 on 05.01.2022 in order to provide guidelines regarding the programme.

(mm)

(Dr. K. DHEWade) DEPARTMENT OF FUSH VIVEKANAND COSE KOLHAPUR (AUTONOMIOUS)



कायमे दःखत्पानाम् प्राणिनाम् आर्तिनाशनम् ।

Registered under Bombay Public Trust Act 1950 No. F 4359 & Society Registration Act of 1860, No. 4394 Kop. Office : 2 (0231) 2325002 Sangli Office : 2 (0233) 2310288 Mob. 9881320946 E-mail : avanikolhapur@gmail.com Website : www.avani.org.in

Date :-22/01/2022

To, The Principal, Vivekanand College, Kolhapur

AVANI is a Non-governmental Organization providing access to high quality educational opportunities for the children never had been enrolled at schools due to migration. AVANI had launched the Educational Outreach Programmes like Migration Development Projects, Brickyard Anand Schools and Sakhar Shala at Kolhapur, Sangli and Satara (Karad) districts. This NGO enrolls the students at schools and provides uniforms, shoes, school materials, free, comprehensive health and medical care. Currently, this NGO provides educational support to the children in Marathi medium schools for mix age groups. It provides valuable time that is solely dedicated to the growth and development of children.

We appreciate you for contributing in this Educational Outreach Programme every year by sending your students of Department of English. By doing this you and your Faculty members of English are inculcating the human values among your students.

This is to certify that your students of Department of English under the guidance of your teachers contributed their services in teaching at the Anand Sakhar Shala run by AVANI at **Rajaram Sahakari Sakhar Karakhana Ltd. Bawada, Kolhapur from 10/01/2022 to 20/01/2022 at 3.00p.m. to 6.00 p.m.** They have conducted four teaching hours each. They have provided the knowledge of Alphabets, Basic English Grammer, Rhymes, Numbers, Names of Vehicles and Wild Animals and also Body Parts. They conversed with the parents and convinced them about educational importance. Best Luck for Your Educational Outreach Pragrammes

With kind regards,

Anuradha Bhosale Vice President AVANI, Kolhapur

Head Office : Gokak Sadan, Kalanagar, Madhavnagar Road, Sangali - 416 416. Maharashtra State Kolhapur Address : Jeevba Nana Jadhav Park, Plot No. R-544 R 545, Radhanagari Road, Kolhapur. Maharashtra State. कोल्हापूर कार्यालय : प्लॉट नं. आर ५४४-५४५, जीवबा नाना जाधव पार्क, राधानगरी रोड, कोल्हापूर. महाराष्ट्र राज्य 0r. College Recog. No. H.S.C./1074/R-1/DT : 8-8-1976 Jr. College Code No. 23-09-002 Jr. College U.Dise No. 27341301006

"ज्ञान, विज्ञान आणि सुसंस्कार यांसाठी शिक्षण प्रसार" शिष्ठणमहर्षी डॉ. बागूणी सामुंचे Estd. : June 1964

Shri Swami Vivekanand Shikshan Sanstha's



मा. अध्यक्ष अवनि सामाजिक संस्था, कोल्हापूर.

> विषय: Educational Out-reach Program (शैक्षणिक वंचित समुहासाठी उपक्रम)अंतर्गत आपल्या ऊसतोड कामगारांच्या मुलांना सलग १0 दिवस ११ ते २ या वेळेत इंग्रजी शिकविणेसाठी आमच्या मुलांना परवानगी मिळणेबाबत.

महोदय,

या महाविद्यालयातील बी ए भाग ३ (स्पेशल इंग्रजी) व बी ए भाग १ आणि २ (डी एस सी) मधील विद्यार्थी शैक्षणिक वंचित समुहासाठीच्या उपक्रमाअंतर्गत (Educational Outreach Program) ऊसतोड कामगारांच्या मुलांना शिक्षणाच्या प्रवाहात आणण्यासाठी एक अल्पसा प्रयत्न म्हणून सलग १0 दिवस शिकविणेसाठी येत आहेत.

इंग्लिश वर्णमाला, कविता, गोष्टी शिकवून त्यांचे ज्ञान आणि कौशल्य वाढविण्यासाठी प्रयत्नशील राहतील. तरी ऊसतोड कामगारांच्या मुलांना रोज पंधरा दिवस शिकवणेची परवानगी मिळावी ही विनंती.


कळावे,

आपले ब्रिश्वास्,

डॉ.प्रभा पाटील विषय शिक्षक इंग्रजी विभाग

डा.आर.आर्.कभार হিয়ান্যনিত জালাজ

Lesson Text No.: No.:	Date:	13-01-2022
Student Name: Powar Aroli Rojendra	Roll No.:	-5431 .
Guide Name: Dr. P.A. Portil.		
School Name: Div.:		Lecture: _
Subject: _ English Topic to Talk: Fruits	Sub Topic:	_
Method Of Teaching: <u>use to mobile to teach</u> i	ng	
Use of Textbooks: BalBharti, chart		
Reference Books: you - tube channels.		
et Induction:		
	ent's Acti	
and English question. Students , name	repea	t fruits
xpected Previous nowledge: Knowledge of things in Marathi	Englis	convert
like fruits etc. eg - gist man	200	STAT = orange.



2021-2022

	ext lo.:	Date:
Student Name: Bowar Aroli	Rojendra	Roll No.: 5431.
Guide Name: Dr. P.A. Poli	mam	
School Name: Vit. bodthi	STD: Div.:	Lecture:
Subject: To	opic to Talk: _Posm .	Sub Topic:
Method Of Teaching: USE to	mobile to teo	ching
Use of Textbooks: <u>Poem book</u> s	<u>5</u> .	
Reference Books: you tabe	channe).	
Set Induction:		
Teacher's Activit	Little	ent's Activities
plan in english	- duno u	y the poem.
Expected Previous Knowledge: knowledge of of body p	posm in e	english, knowlege
Statement Of		speak English,

Head, Shoulders, Knees and Toes

Head, shoulders, knees and toes, Knees and toes. Head, shoulders, knees and toes, Knees and toes. And eyes and, ears and, mouth and nose. Head, shoulders, knees and toes, Knees and toes.

-

Speak and Play English

anie a	VIV	Swami Vivekana EKANAND COL Departmen Educational Outr Teachin	anmaharshi Dr. Bapuji S nd Shikshan Sans LEGE, KOLHAI t of English reach Programme ng Plan -2022	tha's PUR
Lesson No.:		Text No.:	End.	Date:
Student Na	ame: <u>Pocor</u>	Arati Rojend	ra.	Roll No.: 5491
Guide Nan	ne: Dr. P.F	A. Patil.	0 300	
School Na	me: Sakhar	shala STD): ~ Div.:	- Lecture: -
Subject:	English	Topic to Tall	k: <u>story</u>	_ Topic: Lion and Mouse .
Method Of Teaching: Use of Textbooks:	Ueeme		= to teach	Mouse.
Method Of Teaching: 	Uec me you	to mobile sthod. Tube chan	= to teach	Mouse.
Method Of Teaching: Use of Textbooks: Reference	Uee me you you	to mobile sthod. Tube chan Tube chan	nels, googl	Mouse. oing , Interactive
Method Of Teaching: Use of Textbooks: Reference Books:	Use me you you ion: Teacher's Iesson p	to mobile sthod. Tube chan	nels, googl	Mouse. ping , Interactive gle. e. lent's Activities answered the question, bry , Students environ
Method Of Teaching: Use of Textbooks: Reference Books:	Use me you you you to english revious	to mobile sthod. Tube chan Tube chan s Activities	nels, googl	Mouse. ping, Interactive gle. e. lent's Activities answered the question, bry, Students enjoy

2021-2022

1	100 PML 1		
Lesson No.:	Text		
	No.:		Date:
			Roll
Student Name	e: Powar Arati Rajer	dra.	No.: 5431
Guide Name:	Dr. P.A. Ritil.	50	A Strategy
School Name	Sakhar shala STD	Div.:	– Lecture: –
Subject:	English Topic to Talk	-Numbers_	Sub Fopic:
Method Of			
Teaching:	ethod, Interactive	p teaching,	vedio-visual
Use of			
Textbooks:	BalBharti		
Reference			
Books:	E-learning, you	-tube cho	innels.
Set Induction:			
	Teacher's Activities	. Studen	t's Activities
0	in english, & asking	students and duestions, re	epeat numbers.
Expected Previ Knowledge:			Alter States
knowledg		marathi , Engl	ish convert
Statement Of	numbers, eg !	ut one,	वेल - Two
Aim:	To help the studen	nds for sp	eak english.
	the second s	1. Second	- divisit





Lesson No.:	Text No.:	_	Date: 12 - 01 - 2022
Student Name:	Sanika Vijay N	lakil	Roll No.: 5095
Guide Name:	Pr. Probha Patil	Ma'am	and and and and
School Name:	Sakhar Shala ST	D: Div.:	Lecture: 02
	glish Topic to Ta	Ik: Activities	Sub Topic: <u>Playing</u> , dancing + eaching
Method Of Teaching:	Chalt-Blackboard	, charts	Caening
Use of Textbooks:			to an
Reference Books:	-		:sk
Set Induction;			indextant.
1.18	Teacher's Activities	Stud	ent's Activities
Te	eaching	learning, r	eading, writing
Expected Previo Knowledge:		of English	asic concepts
Statement Of Aim:	We want to feel		Contraction of the second

Lesson No.:	- Text No.: -		Date 12-01-2022
Student Nev	Seather Altin Maril		Roll
Student Iva	me: <u>Sanika Vijay Nakil</u>		No.: 5095
Guide Nam	e: Dr. Prabha Patil r	no'am	
School Nan	ne: <u>Veetbhatti</u> STD:	Div.:	Lecture:
Subject:	English Topic to Talk:		Sub Topic: <u>Activities</u> , gan
and the states			rlaying , dancin
Method Of Teaching:	Chalk & blackboard playing games, si	, Using at	Playing dancin tractive charts s, etc.
12010-012010-000-0	Chalk & blackboard playing games, si	, Using at nging song	tractive charts
Teaching: - Use of	Chalk & blackboard playing games, si	, Using at nging song	tractive charts
Teaching: Use of Textbooks: Reference Books:	Chalk & blackboard playing games, si	, Using at nging song	tractive charts
Teaching: Use of Textbooks: Reference	Chalk & blackboard playing games, si	nging šong	tractive charts

Statement Of Aim:

We want to feel them confident (friendly.

Lesson No.:	- Text -	and the set	Date:	13-01-2022
Student Nam	e: Sanika Vijay Nakil	-	Roll No.:	5095
Guide Name:	Dr. Prabha Patil ma	a'am		and the second
School Name	veel bhatti stD:	Div.:	-	Lecture: 02
	English Topic to Talk:	Activities	Sub Topic:	Numbers, birds
Method Of Teaching:	black-board- chal	k, chart		Tranca
Use of Textbooks:				Contract of the second s
Reference Books:				
Set Induction	0.	· · · · · · · · · · · · · · · · · · ·	-	- Accession -
	Teacher's Activities	Stud	ent's Ac	tivities
	Teaching, Playing games	learning, re	ading	. writing
Expected Pre Knowledge:	vious learn about	basic engl	ish c	oncepts
Statement Of Aim:	D D	n confident		

Lesson No.:	Text	Da	te 13-01-2022
Student Name	Sanika Vijay Nak	Ro No	
Guide Name:	Dr. Prabha Pati	1 ma'am	
School Name:	Sakhar Shala STD:	Div.:	Lecture:
Method Of-			b pic: <u>Playing</u> , daocin teaching
Teaching:	blackboard, chalk	, Charts	
Use of Textbooks:	-		
Reference Books:	_		
Set Induction			<u> </u>
Con margerion	* Teacher's Activities	Student'	sactivities
	Teaching	Learning, rea playing	ding, writing,
Expected Prev Knowledge:	Learn abou	t basic conce of English:	pt s
Statement Of Aim:	We want to fee	them cor	fident.

1





W W







Seasons









autumn












Lesson No.:	4	Text No.:	8	Date	10-01-2022
Student Name:	Aakaaksb	a Harm	ant Dolar	Roll No.:	4987
Guide Name:	Dr. Prabh	a Patil	mam		
School Name:	veet bhat	+ist	D:I	Div.:	Lecture: 01
Subject: En	glish	_ Topic to Ta	alk:	Sub Topi	Body Parts
Method Of Teaching:	inctract	ive m	ethod		
Use of Textbooks:	Ankali	pi, cha	ets		
Reference Books:	Ankalip	, chart	5,		
Set Induction:					
	Teacher's A	ctivities		Student's	
Fo	in and teal	'n	Fun d	and learn	
Expected Previo Knowledge:		They kr	new rabeu lisht like	t basic	knowledge t and Numbers
Statement Of Aim:				_	

Lesson Text No.: -4 No.: 7	Date 10-01-2022
	the second se
Student Name: Aakanksha Hanmant Dok	Roll Me No.: <u>'4987</u>
Guide Name: Dr. Prabha Patil mam	
School Name: Bakbarghala STD:	Div.: Lecture:
Subject: English Topic to Talk: Fun s	sut Jame Topic: <u>Colours</u>
Method Of	
Teaching: chalk and block boo	ard
Use of Textbooks: English Anklipi	
Reference Books: <u>English Anklipi</u>	
Set Induction:	
Teacher's Activities	Student's Activities
dancing, Singing dan	ring · singing
Expected Previous Knowledge: They know abo	etc.
Statement Of Aim:	

10/1/2022 - VItbhatti



Sakhar shalk - 10/1/2022



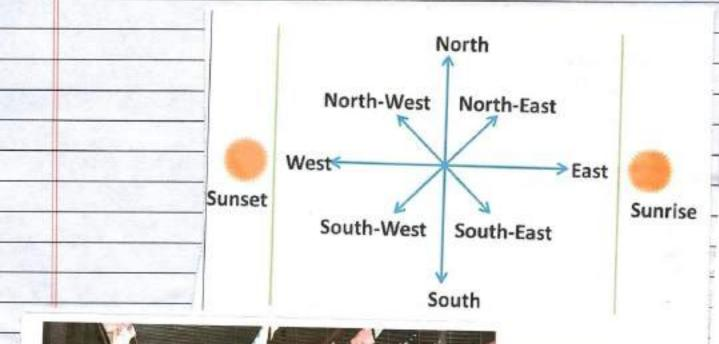
COLOURS



Lesson	Text		
No.:	No.:	01	Date <u>11-01-2022</u>
Student 1	Name: Aakanksha Hann	ant Dolare	Roll No.: 4987
Guide Na	ame: Dr. Probha Patil	mam.	
School N	lame: <u>veetbhati</u> ST	D: Div.:	Lecture: _0Q
Subject: Method (English, Marathi Topic to Tr	alk: Weekdays Flower char	Sub Topic: directions
Teaching		ethod	
Use of Textbook	s: charts and Al	nkalipi	
Referenc Books:	echarts and An	kalipi	
Set Indu	ction:		· · · ·
	Teacher's Activities	Stud	lent's Activities
	Fun and learn, jumping, dancing	Fun and dancing.	tearn, jumping,
Knowled	Previous ge: <u>They kno</u> F English, like Alpho	bet and Nu	mbers
Statemen Aim:	t Of		

Lesson No.:	05	Text No.: C	12	Date	11-01-2022
Student Na	me: <u>Aaka</u>	nksha Hanman	t Polare	Roll No.:	4987.
Guide Nam	ne: Or. P	rabha Ritiln	nam		
School Nar	me: Sakhar	shalaSTD	: Div.:	Z	Lecture: 02
Subject:		Topic to Tal	k: Activity	Sub Topie:	Activity - game.
Teaching:	Tht	eractive Me	thod like	game d bla	ck board
Use of Textbooks:		_			
Reference Books:		-			
Set Induct					
1	Teach	er's Activities	the second	dent's Ac	NO 9 O V 3 1 1 2 2
	Fun , joy dan ring	, clapping, g. etc.	Fun, joy		3
Expected P Knowledge ⊙∫		They known	er, Ask to	General	L knowledge
Statement C Aim:	Df				

	IN COLOR		11-0	01-2022	
3~		1-10-11		Page No. Dista	
	100				
			veetb	DATI	
					15
		Record	A		
					-
				1.5.5	
			7		
	AUX -		1		






No.:	In the outle	Text No.:	-	Da	te <u>11-01-22</u>
Student N	lame: <u>Tejas D</u>	attatray	Naza	Ro Ke No	City of the standard
Guide Na	me: Dr. Prat	ba Patil	mam	Libra	1. all among the
School N	ame: Sakhars	bala_STI	D:	_ Div.:	Lecture: 02
Subject:	English	_ Topic to Ta	lk: <u>Acti</u>	Su Vities_ To	b pic: <u>Activities:</u>
odejeen					dans' -
Method C Teaching	of	blackb	oard,	Interac	drawing, Puzztes tive
Method C	of Chalk & method like	e blackb e playing	oard, game	Interac s, riddle	Puzztes Eive s, drawing, et
Method C Teaching Use of	of Chalk & method like s:	e_blackb e_playing	oard, game	Interac es, riddle	Eive s, drawing, ei
Method C Teaching Use of Textbook Reference	of Chalk & method like s:	e blackb e playing	oard, game	Interac es, riddle	Eive s, drawing, ei
Method C Teaching Use of Textbook Reference Books:	of Chalk & method like s:		oard, game		s Activities

Statement Of Aim:

Lesson Text No.: 01 No.:	12 Date: 10-01-22
Student Name: Tejas Dattatory	Narake No.: 5098
Guide Name: Dr. Prabba Patil	mam
School Name: Sakhar Shala STI	D: Div.: Lecture:
Subject: English Topic to Ta	Ik: alphabets Topic:
Method Of Teaching: <u>Chalk & blackk</u>	ocard
Use of Textbooks: <u>Charts</u> , English	ankalipi
Reference Books: <u>charts</u> , English	ankalipi
Set Induction;	and the second
Teacher's Activities	Student's Activities
Joy, Fun & learn	Joy, fun & learn
Expected Previous Knowledge: They Know Knowledge of English lan	w at least about the basic guage & grammer.
Statement Of Aim:	

			Page No. Date	-
 	Sakhar Sh			
	11/01/2	2		
			12	
12.7			- 53	
				-
10 45 A	- A CONTRACTOR		1	





Sec. 2	
1. N.	
	1. 20 1. 21
	36.55
	123

Page No.


Lesson Text	t
No.: 02 No.:	: <u>14</u> Date <u>10-01-22</u>
	Roll
Student Name: Tejas Datto	
Guide Name: Dr. Prabha	Patil mam
School Name: Veet Bhatti	STD: Div.: Lecture:
Subject: English Top	Sub pic to Talk: Alphabeats Topic: 1 to 100 number
Method Of	
Teaching: Interactive	method
Reference Books: <u>Charts, An</u>	nkalipi Kalipi
Set Induction;	and to be a set of the
Teacher's Activit	ties Student's Activities
Fun & learn	Fund learn
Expected Previous Knowledge: They Knowledge of English	Know at least about the basic
Statement Of Aim:	Statistics:

Lesson Text	
No.: 0 No.: 1	2 Date 11-01-22
	Roll
Student Name: Tejas Dattatzay	
Guide Name: Dr. Prabha Patil n	an
School Name: Veet Bhatti STD:	Div.: Lecture:02
	Sub alphabets Topic: animal chart Season
Method Of Teaching: <u>Interactive meth</u>	
Use of Textbooks: <u>an Kalipi, Charts</u>	Sugar Store Start
Reference Books: an Kalipi, Charts	ganzaa suulla saan
Set Induction:	
Teacher's Activities	Student's Activities
Fun & learn	fun & learn
Knowledge of English langu	at least about the basic
Statement Of Aim:	



Lesson No.: C	Text No.:	Date:	17-01-2022
Student Name:	Snigdha Amar Bar	Idal Roll Nod	THE REAL PROPERTY AND ADDRESS OF A DESCRIPTION OF A DESCR
Guide Name:	Dr. Prabha Patilma	m	
School Name:	veetbhati STD. School	Div.:	Lecture: 01
Subject: Eng	lish Topic to Talk:	Alphabates Topic	: birds name
Method Of Teaching:	chalk and bla Poster of Alph	abates	
Use of Textbooks:	English Ankal	oi	
Reference Books:	English Ankalp	1	
Set Induction:			Contraction of the second
	Teacher's Activities	Student's A	ctivities
Jo	y, Fun, and, Teaching	Joy Fun, 1	earing
Expected Previou Knowledge:		r Tenglish	e skille
Statement Of Ainr:			







"Education for Knowledge, Science and Culture," -Shikshummaharshi Dr. Bapuji Salunkhe Shri Swami Vivekanand Shikshan Sanstha's VIVERANAND COLLEGE, KOLHAPUR Department of English Educational Outreach Programme **Teaching Plan** 2021-2022 Lesson Text 02 No.: No.: 17-01-2022 Date Roll Student Name: Snigdha Amar Bandal 4509 No Guide Name: Dr. Prabha Patil mam School Name: Sakhar Shala SID: Div.: Lecture: 01 Sub English Topic to Talk: Months Topic: Activities Subject: games drawing Method Of chlak & black board, playing Teaching: Use of English Anklipi Textbooks: Reference English Anklipi Books. Set Induction: Teacher's Activities Student's Activities Fun. joy, clapping Fun. joy, clapping dancing, teaching dancing. Expected Previous English language. Much more activities Knowledger Statement Of Aim:










Lesson		Text No.:		20 20	Date:	7-01-202
Student Name	Rajanee R	ajaram ka	mble.		Roll No.:	5425
Guide Name: School Name	15 1	laSTD:		Div.:		Lecture: 2
Subject:	maths	Topic to Talk:	Basic in Ma	rules	Sub Topic:	Addition.
Method Of Teaching:	ehalk and	board.				
Use of Textbooks:	and old. Th	extbook.				
Reference Books:						
Set Induction	11					
1	Teacher's An were writin addition an hem for met	9 examples		wern		ing formore amples on
Expected Pre Knowledge:		know th	e ito	100 7	umbe	75
Statement Of Aim:						
		1				16





1	X	Nı	JÜ	Ъ	e	S	1-	10	0	X	<
	I	2	3	4	5	6	7	8	9	10	
	П	12	13	14	15	16	17	18	19	20	
•	21	22	23	24	25	26	27	28	29	30	•
	31	32	33	34	35	36	37	38	39	40	Contraction of the
	41	42	43	44	45	46	47	48	49	50	•
	51	52	53	54	55	56	57	58	59	60	
*•	61	62	63	64	65	66	67	68	69	70	•
	71	72	73	74	75	76	77	78	79	80	
•	81	82	83	84	85	86	87	88	89	90	
•	91	92	93	94	95	96	97	98	99	100	
				•			•	•			

Lesson No.:		Text No.:	1.54	Date;	6-1-2022
Student Name	Rajanee	Rajaram ka	mble	Roll No.:	5425
Guide Name:	đ	adharren ar			
School Name:	vitbhatti	STD:	Div.:		Lecture: 2
Subject:	English	Topic to Talk:	Grammar	Sub Topic:	Basic Grammo
Method Of Teaching:	chalk and	board, au	estion - Ans	wer.	rules.
Use of Textbooks:	sth std.	Textbook.			
Reference Books:	Gramma	r book.			
Set Induction:	the second se	1			
cin	Teacher's A lere question of told there were the in	ning them		hean my i	tivities ring me and nstruction.
Expected Previo	points		an alphal	pets in	n English.
Statement Of Aim:					

. Content	Objectives & Their Specifications	Teaching Aids
Presentation:	To improve the know -ledge about English.	chalk and board.
Structure Of Presentation	Basic rules with their examples	chalk and boord.

Beamles

605

Will PALLS

Dr Prabha Patil Department of English

I a serie provide a site works in all minutes up and the land

delignif at stadiate on to start at ever go b

Nouns	&	Pronouns
-------	---	----------


A noun names a person, place, thing, or idea.

People boy Carla father firefighter girl Peter Places farm garage house school store Texas Things book car competition hat rope rug Ideas fairness friendship honesty humor kindness truth

Carla is known for her fairness, so we chose her to judge the competition.

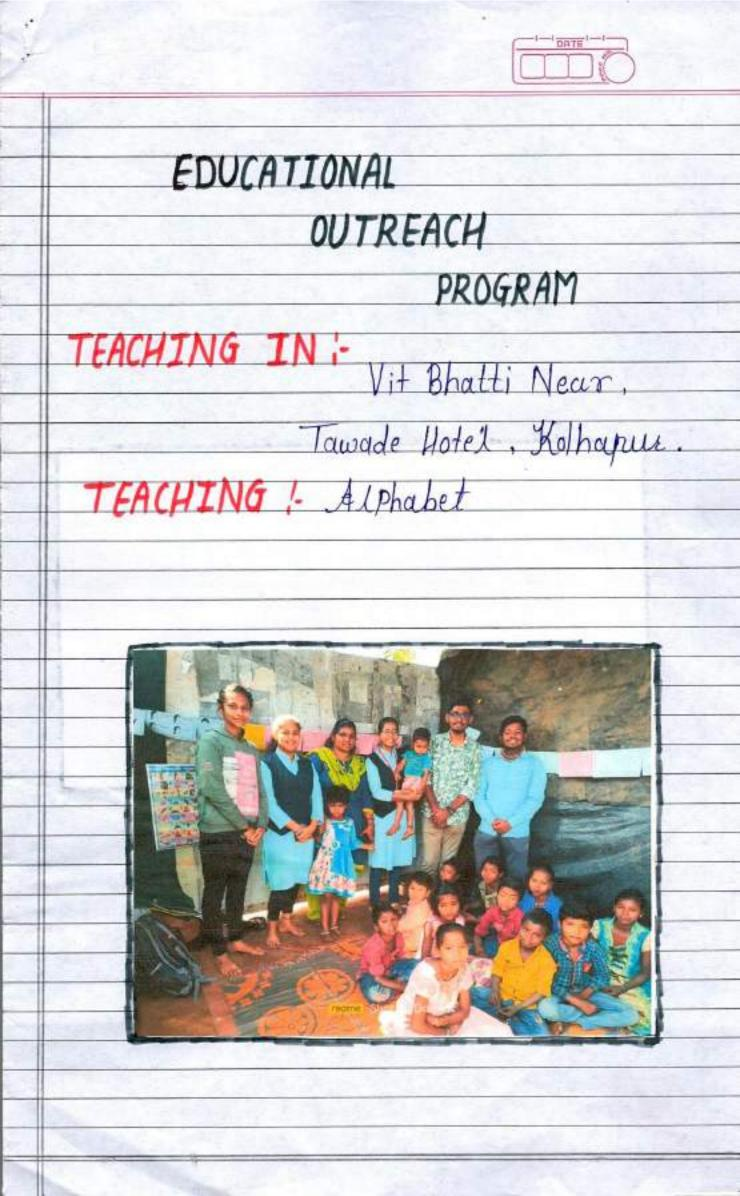
A pronoun is a word that takes the place of a noun.


both	it	them
he	me	these
her	our	they
him	ours	we
his	she	you
L	their	your
12/2020		





Lesson No.:	Text No.:		Date 5-1-2022
Student Name	: Siddhika Quvindra u	rinefe	Roll No.: 5433
Guide Name:	Dr. prabha pad	-1	
	VitBhedti STD:		Lecture:0
Subject: Method Of Teaching:	English Topic to Talk: Enderscipive		Sub Topi :: <u>Alphabed & Mond</u> of the year
reacting.	C/C/D/CG/W	/01001100	
Use of Textbooks:	charts		
Reference Books:	charts		
Set Induction			
	Teacher's Activities	Stud	ent's activities
Te	each them f repeat	They rep	east very well
Expected Pre Knowledge:	vious chevy have	basic kno	wledge about
Statement Of Aim:	glich Alphabet 4	Months of	the year






TEACHING - CONTAIN A to I Alphabet Apple, deroplane Ball ECONICA-1 Cert Dog Elephant, Egg Fish. Frog. Grapes, Gun G Horse, Hen -Ice-cream, Ink - Joker, Jug - Rite, Reys. lion, Lemon. Monkey, Moon M Nest, Net N Drange, ox Parrot, Peacock. Queen Rabbit, Rose, Rut Sun, sheep. Tiger, Truck. Umbreller. () Van, vegetable Watch Yacht, Yak. Zebra, Zero


TEACHING :-Months of The Year J January Som Balliste. 1 Vie V 2) February March 9] 'n 4) April 283465 635 5) May 1ï June 6 11.5 31 t July 7) 10 - 51 ing friel - - - 1 1214 U.A. August 8 REPATIC G 87 September 9) Sec. 2 10.5 October 10) S. Parts 1. AND THE n November 151 500 1) December turnin th 1117 0000

OUR RELATIONS आइ Mother वावा Father आजी Grandmother आजीबा Grand father 7 1000 11143 भाऊ Brother SIT 13 a 801 Sister कुाका Uncle ÷ 1.0 काकी Aunt 0 ALLE चुलत आछ - वहिन Cousins 14 • Directions 9 East 5-1917 14 A. 1970.15 12 5 1.4 West alte. dame - Il - al 600 North Part 1 2 Q South - 1.61. : The

DATE ---

TEACHING A to Z letters and the f Apple - 2THEZia A - - - J'3 Ball ß - मांजर Cat - बाहुली गर्न - हत्ती Doll -Elephant - Fish - मासा 1.1 Gout - 200 T Hen - atast वर्फ Ice -विद्रेषठ Joker Kangaroo - aprilis Lemon -लिंषु Same 1 - Monkey - ATO3 - Nest - ETRZ 8 10 ्यते मार् Orange -Peacock -Queen - Ton a Rat - Jak R Sun - 2Jel TOP-) भोवरा - rinbrella - East 1) vegetubles- struett Watch - ETSELTE X - ruy - 27 - 107-01 X Yak -्याक Zebra - 3191





Lesson No.:	Text No.:		Date. 6-1-2022
	Siddhika Ravindre	shinde	Roll No.: 5433
Guide Name:	Do Poubha Patil		
School Name:	Sakhasshala_ STD:	Div.;	Lecture:
Subject:[nglish Topic to Talk:	English	Sub Topi : Alphabed four
Method Of Teaching:	Inderactive	Method	Pizections.
Use of Textbooks:	charts		
Reference Books:	charts		
Set Induction:			
	Teacher's Activities	100 m	ent's activities
T	each them and made them repeat	They ne	peat of sevise
Expected Previ Knowledge:	nglish Alphabet	re bosic q Relad	knaledge about
Statement Of Aim:			

Content Analysis	Objectives & Their Specifications	Teaching Aids
Presentation:		
Structure Of Presentation:	and straight which	
	Alad	

14

SML

Dr Prabha Patil Department of English

Lesson No.:	Text No.:	Date 14/11/2022
Student N	Name: <u>Nih'n Dinkar Kam</u>	Roll No.: 5424.
Guide Na	ume: Dr. P.A. Patil	
School N	ame: Vitbhaffi school STD:	Div.: Lecture:
Subject:	English Topic to Talk:	Sub Topic: -
Method C Teaching		
Use of Fextbook	s: <u>Balbharti</u> ,	
Reference Books:	e You tube chammels a	ind chart.
Set Indue		
	Teacher's Activities	Student's Activities
	Read Al Rhabel Loudly and made them Reapte Repeate	Responded Enthusiastically.
Expected Knowledg	Previous ge: <u>Basic Khowled</u>	ge of English.
Statement Aim:	The second se	ierstand Baric Althabets.

Objectives & Their Teaching Aids Content Analysis Specifications . used charts. chart, choik and boosd Presentation: explained carefully. Structure Of used charts. chart, cholk Presentation: Explained carefully and board

Ŧ.

Dr Prabha Patil Department of English





Lesson No.:	Text	
INO.:	No.:	Date:
Student]	Name: Nitin Dinkar kamp	Roll No.: <u>5424</u>
Guide N	ame: Dr. P. A. patil	
School N	Tame: <u>Sakharshala</u> STD:	Div.: Lecture:
Subject:	English Topic to Talk:	Sub Topic:
Method (Teaching		rethod
Use of Textbool	s: <u>Paem book</u> .	
Referenc Books:	e class 4th book.	
Set Indu	ction:	
	Teacher's Activities	Student's Activities
	Read Poem occurring and made them Repeate.	They Read Poems very well
Expected Knowled	Previous ge: <u>Basic Khou</u>	ledge about poems.
Statemen Aim:	of Just offer fun	

Content Analysis	Objectives & Their Specifications	Teaching Aids
Presentation:	Youtube poem Chanels.	mobile.
Structure Of Presentation:		
	Youhube poem chamels	mobile.

÷

TO UNITED IN

PML Dr Prabha Patil Department of English

Twinkle, Twinkle, Little Star

TWINKLE, twinkle, little star, How I wonder what you are ! Up above the world so high, Like a diamond in the sky.

When the blazing sun is gone, When he nothing shines upon, Then you show your little light, Twinkle, twinkle, all the night.

Then the traviller in the dark, Thanks you for your tiny spark, He could not see which way to go, If you did not twinkle so.

In the dark blue sky you keep, And often thro' my curtains peep, For you never shut your eye, Till the sun is in the sky.

'Tis your bright and tiny spark, Lights the trav'ller in the dark : Tho' I know not what you are, Twinkle, twinkle, little star.



Lesson Text	
No.: No.:	Date
Student Name: Nikin Dinkar Kamb	Roll No.: 5424
Guide Name: Dr. P.A. Pahi	
School Name: VithhaHi school STD:	Div.: Lecture:
Subject: English Topic to Talk:	Sub Topic:
Method Of Teaching: <u>Interactive Me</u>	eathod
Use of Textbooks: <u>English Teny bool</u>	k .
Reference	
Books: <u>Charts, book</u> ,	
Set Induction:	
Teacher's Activities	Student's Activities
and made them Reap. Repeate.	The counts Numbers very well
Expected Previous Knowledge: <u>Basic khowl</u>	ledge of Nymbers
Statement Of Aim: TO Make Them	Understand to Basic Number

Content Analysis	Objectives & Their Specifications	Teaching Aids	
Presentation:	Used Numbers Charts	cholk, board	
Structure Of Presentation:	used Numbers Charts.	cholk, board	

1

AML Dr Prabha Patil

Dr Prabha Patil Department of English

1112131415161718192021222324252627282930313233343536373839404142434445464748495051525354555657585960616263646566676869707172737475767778798081828384858687888990	1 2	2	3	3 4	5	5 6	7	8	9	10	
3132333435363738394041424344454647484950515253545556575859606162636465666768697071727374757677787980	11	12	13	14	15	16	17	18	19	20	
41424344454647484950515253545556575859606162636465666768697071727374757677787980	21	22	23	24	25	26	27	28	29	30	
51 52 53 54 55 56 57 58 59 60 61 62 63 64 65 66 67 68 69 70 71 72 73 74 75 76 77 78 79 80	31	32	33	34	35	36	37	38	39	40	
61 62 63 64 65 66 67 68 69 70 71 72 73 74 75 76 77 78 79 80	41	42	43	44	45	46	47	48	49	50	
71 72 73 74 75 76 77 78 79 80	51	52	53	54	55	56	57	58	59	60	
	61	62	63	64	65	66	67	68	69	70	
81 82 83 84 85 86 87 88 89 90	71	72	73	74	75	76	77	78	79	80	
	81	82	83	84	85	86	87	88	89	90	

1. A.

1 1 2

1



